



All of Vroma's products have a unique label which allows for easy identification of each trim. To make it easier for you we have explained how our labelling system works below.





Height

This is the internal height of the trim.

It is important that you check the depth of your tile to ensure it will fit with your chosen trim.

Trim Shape

The letter tells us which shape trim it is, in this case the trim would be an L-Shape Vroma trim.

Trim Colour

This part of the code tells us what colour the trim is, in this case the trim is a Bright Chrome.



ABOUT VROMA



Vroma was established in 2012 with the goal of catering to the ever expanding aluminium trim market in the UK, by producing a full range of high quality trims at affordable prices. We are proud to say we have met our goal and far exceeded it.

We are specialists in the trim industry and our range, has been touted best in its class for range, quality and price. We have brought "luxury" to suit everyone's budget, with in-house designers that understand the needs of today's discerning customer.

Our expertise ensures the quality of our products are superior as we work closely with all of our factories to produce the perfect product.

Packaging is presented in a thoughtful way to ensure minimal waste and ease of handling.

Word-of-mouth has played a huge part in our success and we remain ever-aware that it's down to the happiness and loyalty of our returning clients that we are fortunate to be in the position we are in. Our client's satisfaction is paramount to us and we always aim to exceed expectations.

CONTENTS









ALUMINIUM TRIM

L-SHAPE		6
L-SHAPE TRAD	DE	9
L-SHAPE PREA	MUIM	10
L-SHAPE FOR	MABLE	11
BOX SQUARE		12
BOX CAPPING	<u>3</u>	15
TRIANGLE		16
QUADRANT R	ROUND	18
CORNER PRO	TECTOR	20
LISTELLO		21
INTERNAL TRI	IM	23
T BAR		24
MOVEMENT I	IOINT	25

STAINLESS STEEL TRIM

LCLIADE	2.7
L-SHAPE	27
BOX SQUARE	28
QUADRANT ROUND	29
CORNER PROTECTOR	30
INTERNAL CORNER PROTECTOR	R 32
ANGLED	33
ROLLED	34
316 L-SHAPE	35
V GROOVE L-SHAPE	37
V GROOVE BOX SQUARE	38
V GROOVE LISTELLO	39

COPPER TRIM

42
42
4
4
4

BRASS TRIM

CHROME PLATED L SHAPE	40
CHROME PLATED BOX SQUARE	40
L-SHAPE	4
BOX SQUARE	48
LISTELLO	4
T-BAR	5(
FLAT BAR	50
PROFILES	52

PLASTIC TRIM

L-SHAPE	54
TILE LEVELLING SYSTEM	56
LED PROFILES	58

CLADDING 67



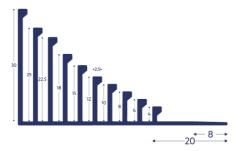
L-SHAPE ALUMINIUM TRIM

Vroma L-Shape Straight Edge Aluminium tile trims are designed to give your tiling installation a straight edge finish. This is a modern alternative to the traditional round profile trim and is ideal for edging around corners and transitions.


The L-Shape trims are by far our most popular profile and are available in a extensive range of colours.

These trims are easy to mitre ensuring a professional finish every time. Vroma trims are film protected to assist in a perfect installation without any marks or scratches. All trims are 2.5 meters long unless specified.















L-SHAPE ALUMINIUM TRIM



L-SHAPE ALUMINIUM TRIM

Product Code	Colour	In	ter	nal	heig	jht (n	nm)				
LRA.L.WPG53	Brilliant White			8	10	12					
LRA.L.TSW31	Textured Snow White				10	12					
LRA.L.ML51	Mill Finish				10	12	15	18	22.5	25	30
LRA.L. MT52	Matt Chrome			8	10	12	15	18			
LRA.L.LRC56	Light Brushed Chrome			8	10	12					
LRA.L.BRC54	Deep Brushed Chrome	4	6	8	10	12	15	18	22.5		
LRA.L.BC55	Bright Chrome	4	6	8	10	12	15	18	22.5	25	30
LRA.L.BRGM23	Brushed Gun Metal			8	10	12					
LRA.L.SSH12	Brushed Stainless Steel			8	10	12					
LRA.L.PG53	Polished Gold				10	12					
LRA.L.BRPG22	Deep Brushed Gold			8	10	12					
LRA.L.AG13	Aged Gold				10	12					
LRA.L.AMB84	Matt Brass				10	12					
LRA.L.ABB82	Bright Brass				10	12					
LRA.L.LBBB86	Light Brushed Brass				10	12					
LRA.L.ALBB80	Brushed Brass			8	10	12	15				
LRA.L.SC17	Soft Copper				10	12					
LRA.L.BCOP26	Bright Copper				10	12					
LRA.L.LBRCOP27	Light Brushed Copper				10	12					
LRA.L.BRCOP29	Brushed Copper			8	10	12					
LRA.L.SAS14	Sandstone				10	12					
LRA.L.LGS33	Light Grey Stone				10	12					
LRA.L.PS34	Pebble Stone				10	12					
LRA.L.TMC39	Textured Metallic Charcoal				10	12					
LRA.L.TMG32	Textured Metallic Grey				10	12					
LRA.L.GM39	Grey Metallic			8	10	12					
LRA.L.AMG31	Matt Grey			8	10	12					
LRA.L.MTB19	Matt Black			8	10	12	15				
LRA.L.PB18	Polished Black				10	12					
LRA.L.BB58	Brushed Black			8	10	12	15				
LRA.L.BCB59	Brushed Bronze				10	12					

L-SHAPE TRADE ALUMINIUM TRIM

Vroma L-Shape Trade Aluminium tile trims, are sold in packs of 100 making them ideal for trade use.

Vroma trims are film protected to assist in a perfect installation without any marks or scratches. All trims are 2.5 meters long unless specified.







Product Code	Colour	Internal height (mm)
LRA.L.MT52	Matt Chrome	8 10 12
LRA.L.LRC56	Light Brushed Chrome	8 10 12
LRA.L.BC55	Bright Chrome	8 10 12

L-SHAPE ALUMINIUM CORNER BLOCK

Vroma L-Shape Aluminium Corner Blocks are designed exclusively for our L-Shape range of trims. They eliminate the need for precise mitring. This saves time and conceals the edges where mitring is necessary.



Chrome



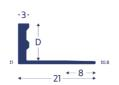
Product Code	Colour	Inte	ernal height (mm)
LRA.L.BRC4	Deep Brushed Chrome	10	12
LRA.L.BC55	Bright Chrome	10	12

L-SHAPE PREMIUM ALUMINIUM TRIM

Vroma L-Shape Straight Edge Premium Aluminium tile trims, have a 3mm reinforced ridge running through the centre of the trim which strengthens the trim. These trims have less risk of burring when mitred.

Vroma trims are film protected to assist in a perfect installation without any marks or scratches. All trims are 2.5 meters long unless specified.









Bright Chrome

Product Code	Colour	Internal height (mm)
VAH.L.BRC54	Deep Brushed Chrome	10 12
VAH.L.BC55	Bright Chrome	8 10 12

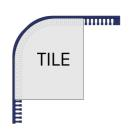


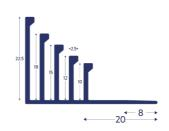


L-SHAPE FORMABLE ALUMINIUM TRIM



Vroma L-Shape Formable Aluminium tile trims are designed to be used in tiling projects that have curved areas. These trims can be bent by hand on site. Formable profiles are also used for detailing designs on resin driveways. Vroma trims are film protected to ensure perfect installation without any marks or scratches. All trims are 2.5 meters long unless specified.









Product Code	Colour	ur Internal height (mm)	
LFA.L.ML51	Mill Finish	15 18	
LFA.L.BC55	Bright Chrome	10 12 15 18 22.5	



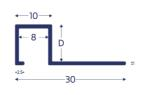
BOX SQUARE EDGE ALUMINIUM TRIM


Vroma Box Square Edge trims are used as a standard edging trim around corners and transitions or in between tiles as a decorative feature.

Vroma offers matching corner blocks for several of the box square edge trim which circumvents the need to mitre the edges.

Vroma trims are film protected to ensure perfect installation without any marks or scratches. All trims are 2.5 meters long unless specified.







BOX SQUARE EDGE ALUMINIUM TRIM

Product Code	Colour	In	terno	ıl height (mm)
VA.B.WPG53	Brilliant White		10	12
VA.B.BC55	Bright Chrome	8	10	12
VA.B.BRC54	Deep Brushed Chrome	8	10	12
VA.B.LRC56	Light Brushed Chrome		10	12
VA.B.MT52	Matt Chrome	8	10	12
VA.B.BRPG22	Deep Brushed Gold		10	12
VA.B.PG53	Polished Gold		10	12
VA.B.BCHMPG70	Brushed Champagne		10	12
VA.B.BCB59	Brushed Bronze		10	12
VA.B.BB58	Brushed Black		10	12
BQA.B.GM39	Grey Metallic		10	12
VA.B.ML51	Mill Finish		10	12
BQA.B.LGS33	Light Grey Stone		10	12
BQA.B.MTB19	Matt Black		10	12
BQA.B.AMG31	Matt Grey		10	12
BQA.B.PS34	Pebble Stone		10	12
BQA.B.PB18	Polished Black		10	12
BQA.B.SAS14	Sandstone		10	12
BQA.B.TMC39	Textured Metallic Charcoal		10	12
BQA.B.TMG32	Textured Metallic Grey		10	12
BQA.B.TSW31	Textured Snow White		10	12



BOX SQUARE EDGE ALUMINIUM CORNER BLOCK

Vroma Box Square Edge Corner Blocks are designed exclusively for our Box Square Edge Trims.

They eliminate the need for precise mitring. This saves time and conceals the edges where mitring is necessary whilst providing a classic finish.









Deep Brushed Chrome Matt Chrome

Bright Chrome

Brushed Black



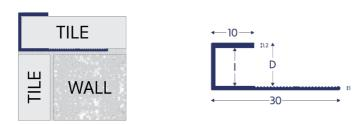
Deep Brushed Gold


Product Code	Colour	Internal height (mm)
CORNER.B.MT52	Matt Chrome	10 12
CORNER.B.LBRC56	Light Brushed Chrome	10 12
CORNER.B.BRC54	Deep Brushed Chrome	8 10 12
CORNER.B.BC55	Bright Chrome	8 10 12
CORNER.B.BRPG22	Deep Brushed Gold	10 12
CORNER.B.MTB19	Matt Black	10 12
CORNER.B.BB58	Brushed Black	10 12
CORNER.B. PB18	Polished Black	10 12

BOX CAPPING ALUMINIUM TRIM

Vroma Box Capping Trim is designed to cap over rough cut ceramic and porcelain tile edges, whilst giving all the benefits of the Box Square Edge Trim. It gives your tiling project a neat, streamlined finish.

Vroma trims are film protected to ensure perfect installation without any marks or scratches. All trims are 2.5 meters long unless specified.





Product Code	Colour	Height - D (mm)
VA.C.MT52	Matt Chrome	10 12
VA.C.BRC54	Deep Brushed Chrome	10 12 15
VA.C.BC55	Bright Chrome	10 12 15
VA.C. BRPG22	Brushed Gold	10 12
VA.C.MTB19	Matt Black	10 12 15
VA.C.BB58	Brushed Black	10 12 15

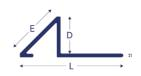
TRIANGLE ALUMINIUM TRIM

Vroma Triangular Trims have a beautiful 45° angle giving a modern and minimalistic finish to any tiling job. They can be used to create dados or finishing off part-tiled walls and skirting.

Vroma has designed internal and external 3 way corner blocks to match each finish of trim available in this range.

Vroma trims are film protected to ensure perfect installation without any marks or scratches. All trims are 2.5 meters long unless specified.







TRIANGLE ALUMINIUM CORNER BLOCK

Vroma Triangle Aluminium Corner Blocks are designed exclusively for our Triangle Trims. They eliminate the need for precise mitring. This saves time and conceals the edges where mitring is necessary whilst providing a modern classic finish.



Brushed Chrome

Bright Chrome

Brushed Black

Product Code	Colour	Internal height (mm)
ACB.T.Internal.MT52	Matt Chrome	10 12
ACB.T.External.MT52	Matt Chrome	10 12
ACB.T.Internal.BRC54	Deep Brushed Chrome	10 12
ACB.T.External.BRC54	Deep Brushed Chrome	10 12
ACB.T.Internal.BC55	Bright Chrome	10 12
ACB.T.External.BC55	Bright Chrome	10 12
ACB.T.Internal.BB58	Deep Brushed Black	10 12
ACB.T.External.BB58	Deep Brushed Black	10 12









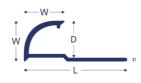
QUADRANT ALUMINIUM TRIM

Vroma Quadrant Trims are regarded by many as the traditional choice. Designed for strength and style, these trims have a reinforced lip to prevent dents and bends. Its tapered leading edge gives you the option of tiling flush or using a tile that is approximately 2mm smaller than the trim size, to tile under the lip of the trim.

Vroma have designed both the internal and external 3 way corner blocks to match each finish of trim available in this range.

Vroma trims are film protected to ensure perfect installation without any marks or scratches. All trims are 2.5 meters long unless specified.













Length -

Matt Chrome

Product Code

VAH.8R.MT52

VAH.10R.MT52

VAH.12R.MT52

VAH.10R.LBRC56

VAH.12R.LBRC56

VAH.8R.BC55

VAH.10R.BC55

VAH.12R.BC55

VAH. 10R. BB58

VAH.12R.BB58

Light Brushed Chrome

Colour

Matt Chrome

Matt Chrome

Matt Chrome

Bright Chrome

Bright Chrome

Bright Chrome

Brushed Black

Brushed Black

Light Brushed Chrome

Light Brushed Chrome

Bright Chrome

height - D (mm)

Internal

8

10

12

10

12

8

10

12

10

12

/width - W (mm) L (mm) 26 28 30 28 30 26 28

30

28

30

External height

9

11

13

11

13

9

11

13

11

13

QUADRANT ALUMINIUM CORNER BLOCK

Vroma Quadrant Aluminium Corner Blocks are designed exclusively for our Quadrant range of trims. They eliminate the need for precise mitring. This saves time and conceals the edges where mitring is necessary whilst providing a classic finish.









Matt Chrome

Brushed Chrome

Bright Chrome

Brushed Black

Product Code	Colour	Internal height (mm)
ACB.R.External.MT52	Matt Chrome	8 10 12
ACB.R.Internal.MT52	Matt Chrome	8 10 12
ACB.R.External.BRC54	Light Brushed Chrome	10 12
ACB.R.Internal.BRC54	Light Brushed Chrome	10 12
Corner. R.External.BC55	Bright Chrome	8 10 12
Corner.R.Internal.BC55	Bright Chrome	8 10 12
10R.External.BB58	Brushed Black	10 12
10R.Internal.BB58	Brushed Black	10 12





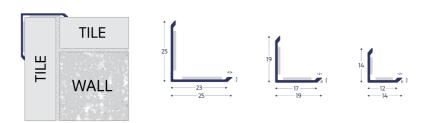


CORNER PROTECTOR ALUMINIUM

Vroma Corner Protectors are designed to protect the edge of a wall surface. These trims can also be used to cover up any pre-existing damage and can be fitted retrospectively.

Corner protectors are commonly used in areas where there is a high level of foot traffic. They are widely used in industrial settings and the hospitality sector to protect sharp edges ensuring a safe finish.

Vroma Corner Protectors come with self adhesive pads for easy installation. Vroma trims are film protected to ensure perfect installation without any marks or scratches. All trims are 2.5 meters long unless specified.





Product Code	Colour	External Height x Width (mm		
ECA.C.BC55	Bright Chrome	14 19 25		
ECA.C.WGP53	Brilliant White	19		
ECA.C.BRPG22	Deep Brushed Gold	19		
ECA.C.	Deep Brushed Brass	19 25		
ECA.C.AMG31	Matt Grey	19		
ECA.C.MTB19	Matt Black	19		

LISTELLO ALUMINIUM PROFILE



The Vroma Listello is a flat decorative profile designed to complement the aesthetics of a tiling installation. Vroma trims are film protected to ensure perfect installation without any marks or scratches. All trims are 2.5 meters long unless specified.







Deep Brushed Black

Product Code	Colour	External Width (mm)
LIS.U.MT52	Matt Chrome	10
LIS.U.BRC54	Deep Brushed Chrome	10
LIS.U.BC55	Bright Chrome	10
LIS.U.BRPG22	Deep Brushed Gold	10
LIS.U. PG53	Polished Gold	10
LIS.U.LBBB86	Light Brushed Brass	10
LIS.U. BRCOP29	Brushed Dark Copper	10
LIS.U.BCB59	Deep Brushed Bronze	10
LIS.U.MTB19	Matt Black	10
LIS.U.BB58	Deep Brushed Black	10

LISTELLO ALUMINIUM PROFILE

The Vroma Listello is a flat decorative profile designed to complement the aesthetics of a tiling installation. They are often used as a decorative element to create contrast between two tiles. These listello profiles are also widely used for interior decor, furniture and headboard detailing. Vroma trims are film protected to ensure perfect installation without any marks or scratches. All trims are 2.5 meters long unless specified.








Product Code	Colour	External Width (mm)
LIS.20U.MT52	Matt Chrome	20
LIS.20U.BRC54	Deep Brushed Chrome	20
LIS.20U.BC55	Bright Chrome	20
LIS.20U.BRPG22	Deep Brushed Gold	20
LIS.20U. PG53	Polished Gold	20
LIS.20U.LBBB86	Light Brushed Brass	20
LIS.20U. BRCOP29	Brushed Dark Copper	20
LIS.20U.BCB59	Deep Brushed Bronze	20
LIS.20U.MTB19	Matt Black	20
LIS.20U.BB58	Deep Brushed Black	20

INTERNAL TRIM

Vroma Internal Trim is designed for use on the inside corner edges of a tiles surface. It is typically used to hide and protect exposed raw edges of tiles, creating a neat and professional finish. The internal trim helps to create a cohesive, contemporary and sleek look in both bathrooms and kitchens. Vroma trims are film protected to ensure perfect installation without any marks or scratches. All trims are 2.5 meters long unless specified.









Bright Chrome

Product Code	Colour	Height - D (mm)	Width - L (mm)	Angled Height- E (mm)
RIA.12I.MT52	Matt Chrome	9	13	12
RIA.16I.MT52	Matt Chrome	11	17	16
RIA.22I.MT52	Matt Chrome	17	19	22
RIA.12I.BC55	Bright Chrome	9	13	12
RIA.16I.BC55	Bright Chrome	11	17	16
RIA.22I.BC55	Bright Chrome	17	19	22



The Vroma T Bar is designed to provide a seamless transition between two surfaces of the same height. They can be used with ceramic tiles, natural stone, parquet, PVC laminate and concrete paving.

Vroma trims are film protected to ensure perfect installation without any marks or scratches. All trims are 2.5 meters long unless specified.





Product Code	Colour	Width (mm)
TRA.TB.LRC56	Light Brushed Chrome	10
TRA.TB.BC55	Bright Chrome	10
TRA.TB.BRPG22	Brushed Gold	10
TRA.TB.LBBB86	Light Brushed Brass	10
TRA.TB.ABB82	Bright Brass	10
TRA.TB.BCOP26	Bright Copper	10
TRA.TB.MTB19	Matt Black	10

MOVEMENT JOINT

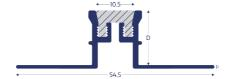


Vroma Expansion Joints are used to allow for movement between two different parts of a structure. They have the ability to absorb movements helping to prevent cracks and other damage from occurring due to thermal expansion or contraction.

Replacement EPDM rubbers for our AEXR profiles are available.

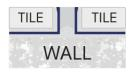
All trims are 2.5 meters long unless specified.

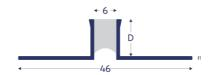






Product Code	Colour	Inte	Internal height - D (
AEXR.MT.GREY	Matt Finish	10	12	15	22.5







Product Code	Colour	Internal height - D (r			nt - D (mm)
AEXB.MT.GREY	Matt Finish	10	12	15	22.5



L-SHAPE 304 STAINLESS STEEL TRIM

Vroma Stainless Steel L-Shape Tile Trims are the standard 18/8 stainless steel, available in a 0.8mm thickness. These trims are extremely versatile and hard wearing.

Vroma Stainless Steel Trims are perfect for industrial food preparation zones and hospitals where high levels of hygiene are required as well as having a wide range of exterior uses.

Vroma stainless steel trims are film protected to ensure perfect installation without marks or scratches. All trims are 2.5 meters long unless specified.





L-SHAPE 304 STAINLESS STEEL TRIM

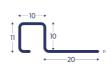
Product Code	Colour	Height - H (mm		· H (mm)
VSS.L.BF.08304	Brushed Finish	8	10	12
VSS.L.MC.08304	Mirror Chrome	8	10	12
VSS.L.MC.MF70	Mirror Finish	8	10	23
LSS.L.BRG75	Brushed Gold	8	10	12
LSS.L.MFPG76	Mirror Finish Gold	8	10	12
LSS.L.BRRG74	Brushed Rose Gold	8	10	12
VSS.L.MFRG73	Mirror Finish Rose Gold	8	10	12
VSS.L.ABB76	Antique Burnished Brass	8	10	12
LSS.L.BRAB78	Vintage Bronze	8	10	12
VSS.L.VB77	Antique Brushed Bronze	8	10	12
VSS.L.BRBN72	Brushed Black Nickel	8	10	12
VSS.L.MFPN77	Mirror Finish Nickel	8	10	12

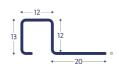
BOX SQUARE EDGE 304 STAINLESS STEEL TRIM

Vroma Stainless Steel Box Square trims are designed to create a neat and professional finish. Stainless Steel Trims are perfect for use in industrial food preparation zones where high levels of hygiene are required as well as having a wide range of exterior uses.


Vroma trims are film protected to ensure perfect installation without any marks or scratches. All trims are 2.5 meters long unless specified.







BOX SQUARE EDGE 304 STAINLESS STEEL TRIM



Product Code	Colour		Inter	nal Height (mm)
VSS.B.BF.08304	Brushed Finish	8	10	12
VSS.B.MC.08304	Mirror Chrome	8	10	12
Corner Blocks				
Corner.B.BF.VSS	Brushed Finish	8	10	12
Corner.B.BF.VSS	Mirror Finish	8	10	12

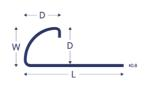
QUADRANT ROUND 304 STAINLESS STEEL TRIM

Vroma Stainless Steel Quadrant Trims are the standard 18/8 stainless steel, available in a 0.8 thickness.

These trims are regarded by many as the traditional choice, with matching corner blocks designed for a perfect finish.

Vroma trims are film protected to ensure perfect installation without any marks or scratches. All trims are 2.5 meters long unless specified .





QUADRANT ROUND 304 STAINLESS STEEL TRIM









Brushed Finish

Mirror Chrome

Brushed Finish

Mirror Chrome

Product Code	Colour	Internal height - D (mm)	External height - W (mm)
VSS.10R.BF.08304	Brushed Finish	10	11
VSS.12R.BF.08304	Brushed Finish	12	13
VSS.10R.MC.08304	Mirror Chrome	10	11
VSS.12R.MC.08304	Mirror Chrome	12	13
Corner Block			
Corner.R.External.BF-VSS	Brushed Finish	10 12	
Corner.R.Internal.BF-VSS	Brushed Finish	10 12	
Corner.R.External.MC-VSS	Mirror Chrome	10 12	
Corner.R.Internal.MC-VSS	Mirror Chrome	10 12	

CORNER PROTECTOR 304 STAINLESS STEEL

Vroma Stainless Steel Corner Protectors offer both a decorative finish and protection for exposed raw tile edges. This profile can be used to cover up any pre-existing damage.

The Vroma Corner Protectors can be used in high traffic areas. They are perfect for use in industrial food preparation zones where high levels of hygiene are required as well as having a wide range of exterior uses and are designed to be durable and long lasting.

These Corner Protectors come with self adhesive pads for easy fitting. Vroma trims are film protected to ensure perfect installation without any marks or scratches. All trims are 2.5 meters long unless specified.

CORNER PROTECTOR 304 STAINLESS STEEL





Product Code	Colour	External height x width (mm)
ECSS.C.BF304	Brushed Finish	20 30
ECSS.C.MC304	Mirror Chrome	20 30
ECSS.C.MFPG76	Mirror Gold	20
ECSS.C.BRG75	Brushed Gold	20 30
ECSS.C.MFRG73	Mirror Rose Gold	20 30
ECSS.C.ABB76	Burnished Brass	20
ECSS.C.VB77	Vintage Bronze	20
ECSS.C.BRAB78	Antique Brushed Bronze	20
ECSS.C.BRBN72	Brushed Black Nickel	20

INTERNAL CORNER PROTECTOR 304 STAINLESS STEEL

Vroma Stainless Steel Internal Corner Protectors are designed to protect corners from wear and tear. They can also be used to hide any raw tile edges and imperfections that may be visible when two tiles meet at a 90° angle. These Internal Corner Protectors come with self adhesive pads to allow for easy fitting. They can be fitted retrospectively.

All Vroma trims are film protected to ensure perfect installation without any marks or scratches. All trims are 2.5 meters long unless specified.











Product Code	Colour	Height x width (mm)	
ICSS.20C. BF304	Brushed Finish	20	
ICSS.20C. MC304	Mirror Chrome	20	and the same of th

ANGLED 304 STAINLESS STEEL TRIM

Vroma Stainless Steel Angled Trim are the standard 304 stainless steel, available in a 0.8mm thickness.

This trim is an important finishing detail for tiled surfaces as it helps to protect the edges of the tiles from chipping or cracking whilst adding a minimalist decorative touch to the overall space.

All Vroma trims are film protected to ensure perfect installation without any marks or scratches. All trims are 2.5 meters long unless specified.







Product Code	Colour	Height - D (mm)
ASS.A.BF304	Brushed Finish	10 12




ROLLED STAINLESS STEEL

Vroma Rolled Stainless Steel Adhesive Strips are the standard 304 stainless steel, offering a variety of widths to suit your needs. Specifically designed to complement our stainless steel trims, these strips serve as the perfect finishing touch for any comprehensive design installation.

For added convenience, these trims feature a self-adhesive backing, ensuring easy application in your chosen space.

The rolled stainless come on rolls that are 3 meters.



Brushed Nickel, Brushed Gold, Mirror Finish, Polished Gold, Brushed Rose Gold Brushed Finish

Product Code	Colour	Width (mm)
SSROLL.14.BF304	Brushed Finish	14 25 40 60 100 150
SSROLL.14.MF70	Mirror Finish 8K	14 25 40 60 100 150
SSROLL.14.BRG40	Brushed Gold	14 25 40 60 100 150
SSROLL.14.MFPG76	Mirror Finish Polished Gold	14 25 40 60 100 150
SSROLL.14.BRRG75	Brushed Rose Gold	14 25 40 60 100 150
SSROLL.14.MFRG73	Mirror Finish Rose Gold	14 25 40 60 100 150
SSROLL.14.BRBN72	Brushed Black Nickel	14 25 40 60 100 150

L-SHAPE STAINLESS STEEL 316 TRIM

Vroma Stainless Steel 316 Tile Trims are commonly known as marine-grade stainless steel. They are more resistant than 304 stainless steel to corrosion and pitting and also have excellent strength and durability at high temperatures.

Stainless Steel 316 Tile Trims are used in applications where the tile is exposed to high temperatures and or corrosive environments, such as commercial kitchens or outdoor environments. They are also used where the tile will be subject to heavy foot traffic as it is resistant to scratching and wear. All Vroma trims are film protected to ensure perfect installation without any marks or scratches. All trims are 2.5 meters long unless specified.







Product Code	Colour	Internal height - H (mm)
VSS.8L.BF.08304	Brushed Finish	8 10 12 15 18 22.5 30
VSS.8L.MC. 0316	Mirror Chrome	8 10 12 15 18 22.5 30



L-SHAPE V GROOVE STAINLESS STEEL TRIM

Vroma 304 Stainless Steel V Groove Straight Edge Tile Trims have a more defined fold as opposed to our standard stainless steel trims which are rolled.

L Shape trims are designed to hide and protect the exposed raw edge of tiles creating a neat and professional finish. They are extremely versatile, hard wearing and hygienic.

The V Groove profiles are exclusive to Vroma in the UK.

Vroma trims are film protected to ensure perfect installation without any marks or scratches. All trims are 2.5 meters long unless specified.





Product Code	Colour	Internal height (mm)
LVSS.L.BF71	Brushed Chrome	10 12
LVSS.L.MF70	Mirror Finish	8 10 12
LVSS.L.BRG75	Brushed Gold	10 12
LVSS.L.MFRG	Mirror Finish Rose Gold	10 12
LVSS.L.BRRG74	Brushed Rose Gold	10 12
LVSS.L.BRBN72	Brushed Black Nickel	

BOX SQUARE EDGE V GROOVE STAINLESS STEEL TRIM

Vroma 304 Stainless Steel V Groove Box Square Tile Trims have more defined folds as opposed to our standard stainless steel trims which are rolled. Box Square trims are designed to be used as part of a tiling installation, to surround windowsills, and provides a protective yet stylish finish to tiled corners.

The V Groove profiles are exclusive to Vroma in the UK. Vroma trims are film protected to ensure perfect installation without any marks or scratches. All trims are 2.5 meters long unless specified.





BOX SQUARE EDGE V GROOVE STAINLESS STEEL TRIM

Product Code	Colour	Internal height - D (mm)
BVSS.B.BF71	Brushed Chrome	10 12
BVSS.B.MF70	Mirror Chrome	10 12
BVSS.B.BFG	Brushed Finish Gold	10 12
BVSS.B.ABB76	Antique Burnished Brass	10 12
BVSS.B.VB77	Vintage Bronze	10 12
BVSS.B.BRAB78	Antique Brushed Bronze	10 12
BVSS.B.BFRG	Brushed Finish Rose Gold	10 12
BVSS.B.MFRG	Mirror Finish Rose Gold	10 12
BVSS.B.BRBN72	Brushed Black Nickel	10 12

LISTELLO V GROOVE STAINLESS STEEL PROFILE

Vroma 304 Stainless Steel V Groove Listello have a more defined fold as opposed to the standard stainless steel trims which are rolled and are exclusive to Vroma in the UK.

The listello is a decorative profile designed to complement aesthetics of a tiling installation. They are often used to create a contrast between different tiles. The listello profiles are widely used for interior decor, furniture and headboard detailing.

They are extremely versatile, hard wearing and hygienic.

Vroma trims are film protected to ensure perfect installation without any marks or scratches. All trims are 2.5 meters long unless specified.





LISTELLO V GROOVE STAINLESS STEEL PROFILE



Product Code	Colour	External	l width - D (mm)
LISVSS.U.BF71	Brushed Chrome	4.1 8	15
LISVSS.U.MF70	Mirror Chrome	4.1 8	15 30
LISVSS.U.BFG	Brushed Finish Gold	4.1 8	15
LIVSS.30.MFPG7	Mirror Finish Gold		30
LISVSS.U.MFRG	Mirror Finish Rose Gold	4.1 8	15 30
LISVSS.U.ABB76	Antique Burnished Brass		15
LIVSS.U.VB77	Vintage Bronze		15
LISVSS.U.BRAB78	Antique Brushed Bronze		15
LISVSS.U.BFRG	Brushed Finish Rose Gold	4.1 8	15
LISVSS.U.BRBN72	Brushed Black Nickel	4.1 8	15 30



Our new range of solid copper profiles are suited for both home and commercial use. These trims are available in a light brushed finish.

L-SHAPE COPPER TRIM

Vroma Copper L-Shape Trims are a luxury product. These solid copper trims offer a trendy yet timeless finish and have the added benefit of being antimicrobial. They wont oxidise as they have a satin lacquer applied which acts as a layer of protection (unless stated otherwise).

Vroma trims are film protected to ensure perfect installation without any marks or scratches. All trims are 2.5 meters long unless specified.



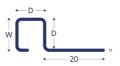




Product Code	Colour	Int	terno	l hei	ght - I	H (mm)
LRC.L.SBCOP61	Brushed Copper	8	10	12	15	

BOX SQUARE EDGE COPPER TRIM





NEW	P

Product Code	Colour	Internal height - D _(mm)	Height - W _(mm)
BQC.10B.SBCOP61	Brushed Copper	10	11
BQC.12B.SBCOP61	Brushed Copper	12	13

LISTELLO COPPER PROFILE












Product Code	Colour	Hei	ght - H (mm)	Length (M)
LIS.U.SBCOP61	Brushed Copper	10	20*	2 4

^{*} custom widths available on request

CORNER PROTECTOR COPPER









Product Code	Colour	External height x width (mm)	Length (м)
ECSC.20C.SBCOP61	Brushed Copper	20*	2 4

^{*} custom widths available on request

LISTELLO COPPER INLAY

Vroma Copper Inlays are a premium product. These inlays are popular in design for both domestic and commercial use. They are commonly used as part of flooring installations.

All trims are 2.5 meters long unless specified.



Natural Finish Copper

Colour	Height (mm)	Width (mm)	Length (M)
Natural Finish Copper	3.2	12	2





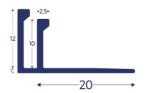
CHROME PLATED BRASS TRIMS

Vroma Brass Trims are a premium product available in many profiles. These Brass Profiles can be used in many areas of tiling and building projects. Brass is an extremely hard wearing metal and is popular in design for both domestic and commercial use

Some of our profiles do have a minimum order quantity dependant on size and varying lengths, please contact us for more information.

Vroma trims are film protected to ensure perfect installation without any marks or scratches. All trims are 2.5 meters long unless specified.

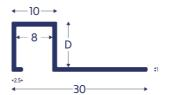






Product Code	Colour	Inte	rnal Height - D (mm)
LRB.L.CB93	Chrome Plated Brass	10	12









hrome Plated Brass	Chrome Plated Brass

Product Code	Colour	Internal Height - D (mm)
BQB.B.CB93	Chrome Plated Brass	10 12
Product Code		
Corner.B.CB93	Chrome Plated Brass	10 12


L-SHAPE BRASS TRIM


Vroma Brass L - Shape Tile Trim is a premium product and are ideal for edging around corners and transitions. These trims are easy to mitre ensuring a professional finish every time.

Brass is a hard wearing metal and is suitable for installation in any part of your property.

Vroma trims are film protected to ensure perfect installation without any marks or scratches. All trims are 2.5 meters long unless specified .









Polished Brass



Chrome Plated Brass



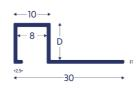
Product Code	Colour	In	tern	al he	ight	- D (m	nm)		
LRB.L.NB9	Natural Brass	6	8	10	12	15	18	22.5	30
LRB.L.BB94	Brushed Brass		8	10	12				
LRB.L.PB92	Polished Brass		8	10	12				
LRB.L.CB93	Chrome Plated Brass			10	12				
Formable Trims									
LFB.L.NB91	Natural Brass		8	10	12	15	18	22.5	30

BOX SQUARE EDGE BRASS TRIM

Brass is an extremely hard wearing metal. These box square trims are suitable for both domestic and commercial use.

Vroma trims are film protected to ensure perfect installation without any marks or scratches. All trims are 2.5 meters long unless specified .







Natural Brass





Brushed Brass



Brushed Brass



Polished Brass

Polished Brass

Product Code	Colour	Internal height - D (mm)
BQB.8/10/12B.NB91	Natural Brass	8 10 12
BQB.10/12B.BB94	Brushed Brass	10 12
BQB.10/12B.PB92	Polished Brass	10 12
Corner Blocks		
CORNER.B.NB91	Natural Brass	8 10 12
CORNER.B.BB94	Brushed Brass	10 12
CORNER.B.PB92	Polished Brass	10 12

LISTELLO BRASS TRIM



Brass is an extremely hard wearing metal. Listellos are a decorative profile designed to complement the aesthetics of a tiling installation. They are suitable and commonly used as part of flooring installations.

Vroma trims are film protected to ensure perfect installation without any marks or scratches. All trims are 2.5 meters long unless specified .





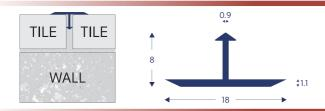


Product Code	Colour	External width - W _(mm)	External height - H (mm)
BUB.10U.NB98	Natural Finish Brass	10	7
BUB.20U.NB98	Natural Finish Brass	20	8



Vroma Brass T-Bars are a premium product. These t-bars are popular in design for domestic and commercial use. They are commonly used as part of flooring installations.

Some of our profiles do have a minimum order quantity dependant on size and varying lengths, please contact us for more information.





Product Code	Colour	External Width (mm)
TRB.18T.BB94	Brushed Brass	18
TRB.18T.NB91	Natural Brass	18

FLAT BAR BRASS TRIM



Colour	Height (mm)	Width (mm)	Length (M)	
Polished Brass	1.6	10	2	
Brushed Brass	1.6	10	2	

BRASS FLAT BAR INLAY

Vroma Brass Inlays are a premium product. These inlays are popular in design for domestic and commercial use. They are commonly used as part of flooring installations.

Brass is extremely hard wearing metal and can be used in many areas of tiling and building projects.

Some of our profiles do have a minimum order quantity dependant on size and varying lengths, please contact us for more information.



Colour	Height (mm)	Width (mm)	Length (M)
Natural Finish Brass	1.6	10	2
Natural Finish Brass	1.6	20	2.5
Natural Finish Brass	3.2	6.35	1, 1.8, 2.5, 3.6
Natural Finish Brass	3.2	9.5	1, 1.8, 2.5, 3.6
Natural Finish Brass	3.2	19.05	1.8, 3.6
Natural Finish Brass	3.2	6.5 - 50.4*	1.8, 3.6
Polished Brass	1.6	10	2
Polished Brass	1.6	20	2.5
Polished Brass	3.2	9.5	1, 1.8, 2.5, 3.6
Brushed Brass	1.6	10	2
Brushed Brass	1.6	20	
Brushed Brass	3.2	9.5	1, 1.8, 2.5, 3.6

The 3.2 flat bar inlays are available in many sizes from 6.5 – 101.6 mm. Please call to discuss your custom order.

BRASS ROUND PROFILE



Colour	Width (mm)
Natural Finish Brass	7.95

BRASS HEXAGON PROFILE



Colour	Width (mm)
Natural Finish Brass	10





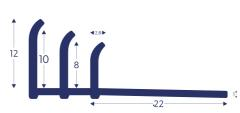
L-SHAPE PLASTIC TRIM

Vroma L-Shape Straight Edge Plastic tile trims are designed to give your tiling installation a straight edge finish. This is ideal for edging around corners and transitions.

The L-Shape trims are by far the most popular trim profile These trims are easy to mitre ensuring a professional finish.

Vroma trims are film protected to assist in a perfect installation without any marks or scratches. All trims are 2.5 meters long unless specified.












Product Code	Colour	Internal height (mm)		
LRP.L.WT30	White	6 8 10 12		
LRP.L.GR40	Grey	6 8 10		
LRP.L.BL50	Black	6 8 10		



TILE LEVELLING SYSTEM

Using a tile levelling system can be particularly beneficial for large-format tiles, where the risk of lippage is higher due to their size and weight. These systems help both professional and DIY tile installers achieve a more precise and visually appealing result.

REUSABLE TILE LEVELLING KIT

Our specialised tile leveling tool ensures a streamlined installation process by securely fastening wedges for a tight and precise tile alignment. Available in packs of 50 with removable pins, each set includes a wrench for added user convenience. Plus, with replacement pins available, there's no need to invest in a whole new set each time. Upgrade your installation experience with ease and efficiency.





WEDGE, CLIPS AND TOOL

Our Tile Pliers, a vital component in our tile leveling system for effortless installation. These pliers secure wedges, ensuring a snug fit between tiles. Paired with our Tile Leveling Clips and Wedges, achieve flawless alignment effortlessly. The clips maintain even gaps, and reusable wedges guarantee a level surface. Elevate your tile installation with this essential duo and the precision of our Tile Pliers.













Vroma LED Profiles are available a wide range of profiles offering endless possibilities. These trims have a timeless matt chrome finish and are suitable for both commercial and domestic use, these LED Profiles can be used in many areas of tiling and building projects. They accept universal LED systems offering unlimited freedom of design.

Vroma LED profiles are not waterproof and are not suitable for use in zones 0 or 1.

Vroma trims are film protected to ensure perfect installation without any marks or scratches. All trims are 2.5 meters long unless specified otherwise.

2

LED EXTERNAL BOX TRIM








Product Code	Colour	Internal height - D (mm)	Width - W (mm)
VALED.8EX.MT52.050	Matt Chrome	8	3
VALED.10EX.MT52.051	Matt Chrome	10	5
VALED.12EX.MT52.052	Matt Chrome	12	7

LED BOX TILE TRIM





Product Code	Colour	Internal height (mm)	Length (m)
VALED.10B.MT52.04	Matt Chrome	10	2.5
VALED.12B.MT52.04	Matt Chrome	12	2.5

LED LOW CHANNEL BOX









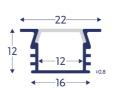


Product Code	Colour	Internal height (mm)	Length (m)
VALED.17.MT52.78	Matt Chrome	17	2

LED STANDARD CHANNEL BOX









Product Code	Colour	Internal height (mm)	Length (m)
VALED.07.MT52	Matt Chrome	11	2.5



Vroma LED Profiles are available a wide range of profiles offering endless possibilities. These trims have a timeless matt chrome finish and are suitable for both commercial and domestic use, these LED Profiles can be used in many areas of tiling and building projects. They accept universal LED systems offering unlimited freedom of design.

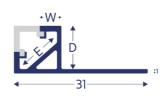
Vroma LED profiles are not waterproof and are not suitable for use in zones 0 or 1.

Vroma trims are film protected to ensure perfect installation without any marks or scratches. All trims are 2.5 meters long unless specified otherwise.

2

LED EXTERNAL BOX TRIM








Product Code	Colour	Internal height - D (mm)	Width - W (mm)
VALED.8EX.MT52.050	Matt Chrome	8	3
VALED.10EX.MT52.051	Matt Chrome	10	5
VALED.12EX.MT52.052	Matt Chrome	12	7

LED BOX TILE TRIM



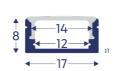


Product Code	Colour	Internal height (mm)	Length (m)
VALED.10B.MT52.04	Matt Chrome	10	2.5
VALED.12B.MT52.04	Matt Chrome	12	2.5

LED LOW CHANNEL BOX







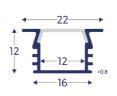


Product Code	Colour	Internal height (mm)	Length (m)
VALED.17.MT52.78	Matt Chrome	17	2

LED STANDARD CHANNEL BOX









Product Code	Colour	Internal height (mm)	Length (m)
VALED.07.MT52	Matt Chrome	11	2.5









Product Code	Colour	Internal height (mm)	Length (m)
VALED.06.MT52	Matt Chrome	11	2.5



LED FLAT BOX





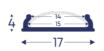


Product Code	Colour	Internal height (mm)	Length (m)
VALED.23.MT52.16	Matt Chrome	21	2



LED PROFILE COMPACT DOME CHANNEL BOX





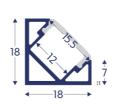


Product Code	Colour	Internal height (mm)	Length (m)
VALED.17.MT52.98	Matt Chrome	17	2.5

LED CORNER SURFACE MOUNTED TILE TRIM









Colour

Internal height (mm)


Length (m)

VALED.18.MT52.023

Matt Chrome

18

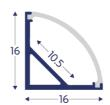
2.5



LED FULL CORNER SURFACE MOUNTED TILE TRIM









Product Code	Colour	Internal height (mm)	Length (m)
VALED.16.MT52.075	Matt Chrome	16	2

LED ROUND HANGING







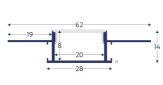


Product Code	Colour	External height (mm)	Length (m)
VALED.23.MT52.177	Matt Chrome	23	2



LED WIDE FLAT PLASTER BOARD TRIMS





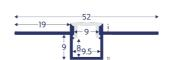


Product Code	Colour	Internal width (mm)	Length (m)
VAPL.20.5.FLAT145	Matt Chrome	20.5	2.5



LED 9.5 FLAT PLASTER BOARD TRIMS





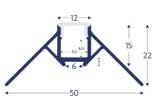



Product Code	Colour	Internal width (mm)	Length (m)
VAPL 9.5 FLAT158	Matt Chrome	9.5	2.5

LED EXTERNAL PLASTER BOARD TRIMS







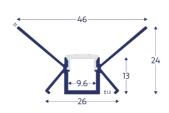


Product Code	Colour	Internal width (mm)	Length (m)
VAPL.9.5.EXTERNAL142	Matt Chrome	9.5	2.5

LED INTERNAL PLASTER BOARD TRIMS









Product Code	Colour	Internal width (mm)	Length (m)
VAPL.9.5.INTERNAL141	Matt Chrome	9.5	2.5



INTERNAL CLADDING

Vroma Aluminium cladding profile are available in full colour sets. Designed for the most popular size of cladding panels.

Cladding is a popular alternative to traditional tiling. These profiles seal off the edges of the cladding leaving a perfect, watertight finish.

Vroma trims are film protected to ensure perfect installation without any marks or scratches. All trims are 2.5 meters long unless specified.



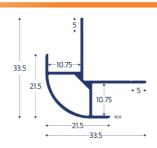




Product Code	Colour
VCD.10.75INT.WPG53	Brilliant White
VCD.10.75INT. MT52	Matt Chrome
VCD.10.75INT.BC55	Bright Chrome
VCD 10 75MUITI MTB19	Matt Black











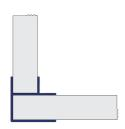
Product Code	Colour
VCD.10.75EX.WPG53	Brilliant White
VCD.10.75EX.MT52	Matt Chrome
VCD.10.75EX.BC55	Bright Chrome

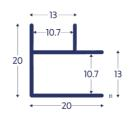
Colour Bright Chrome

Matt Black

H

DUAL INTERNAL/EXTERNAL CLADDING





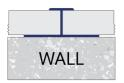
Product Code

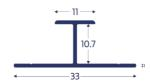
VCD.10.75MULTI.BC55 VCD.10.75MULTI.MTB19



BRIGHT CHROME	MATT BLACK











Product Code	Colour
VCD.10.75H.WPG53	Brilliant White
VCD.10.75H.MT52	Matt Chrome
VCD.10.75H.BC55	Bright Chrome

END-U CLADDING








BRILLIANT WHITE

Product Code	Colour
VCD.10.75U.WPG53	Brilliant White
VCD.10.75U.MT52	Matt Chrome
VCD.10.75U.BC55	Bright Chrome

ALUMINIUM FINISHES





STAINLESS STEEL FINISHES





BRASS FINISHES





Images provided may not reflect the exact finish. Despite every effort made to ensure the accuracy of colours and finishes; some colours may vary slightly. Please visit vromatrims.co.uk to order a sample for an exact finish match.

